Model 450 Series II ARTICULATING BOOM LIFTS

Features

Articulating Jib (450AJ only)

Platform

4 ft 1 in. (1.24 m)

Side Entry 30 x 72 in. (0.76 x 1.83 m) **Inward Swinging Self-Closing Gate 180 Degree Hydraulic Platform Rotator** Platform Console Machine Status Light Panel* **110V-AC Receptacle in the Platform** 5 Degree Tilt Alarm/Indicator Light **Rim Protector Lug Tread Tires Swing Out Engine Module Gull-wing Turntable Hoods 12V-DC Auxiliary Power** Hourmeter **Hydrostatic Drive Proportional Controls** Control ADE® System Lifting/Tie Down Lugs Horn **Oscillating Axle Cast Aluminum Control Box Operator Tool Tray Motion Alarm**

* Provides indicator lights at platform control console for system distress, low fuel, 5 degree tilt light, and foot switch status


Accessories & Options

30 x 60 in. (0.76 x 1.52 m) Platform Mesh to Top Rail—Bolt-on Aluminum 1/2 in. Air Line to Platform Soft Touch System 12 x 16.5 Lug Tread Tires Foam-Filled Tires **Non-Marking Tires** Exhaust Purifier Muffler (Deutz) 2500W Generator Flashing Amber Beacon 43.5 lb (19.73 kg) Propane Tank Cold Weather Kit¹ Hostile Environment Kit² Arctic Package³ Semi-Trak **Light Package Platform Worklights**

Accessories

- SkyPower® Package—Includes 7500W generator, power cable to platform, and 1/2 in. air line to platform.
- SkyWelder® Package Includes SkyPower® Package, 280-Amp Miller® welder in the platform, leads, clamp and stinger.
- **SkyCutter® Package** Includes SkyPower® and Miller Plasma Cutter mounted in platform.
- 1. Includes battery blanket, hydraulic tank heater, block heater (Ford and CAT), glow plugs (Deutz and CAT)
- 2. Includes boom wipers, cylinder bellows and console cover.
- Includes arctic hydraulic hoses (drive and steer only) and main boom cable, arctic hydraulic oil, extreme cold engine oil, anti-freeze (CAT only), fuel conditioner, engine block heater, battery blanket, glow plugs, hydraulic tank heater, and oversized footswitch.

Note: Some options may increase lead time, and some option combinations may not be available.



Increased Productivity

- Larger work envelope on jib and non-jib models
- Standard articulating jib on the 450AJ increases access in confined spaces
- Improved rough terrain capabilities with 45% gradeability
- Industry leading duty cycles

Enhanced Control

- Exclusive Control ADE[®] (Advanced Design Electronics) system for better performance with improved serviceability
- Common control system to other JLG combustion-powered boom lifts for reduced training
- Provides better fuel efficiency to lower costs and increase uptime

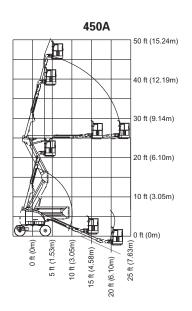
Improved Maintainability

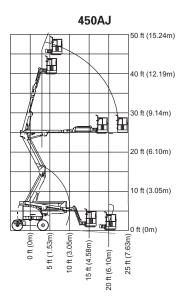
- Enhanced electrical and hydraulic systems minimize wiring and hoses, reducing wear and maintenance
- Control ADE system minimizes the number of wires and connections



Model 450 Series II ARTICULATING BOOM LIFTS

Specifications



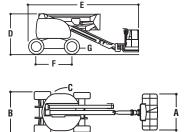


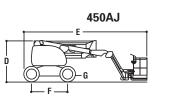
R PI

Reach Platform Height Horizontal Outreach Up and Over Height Swing 38 Platform Capacity Unrestricted Platform Rotator Jib (450AJ Only) Range of Articulation	45 ft (13.72 m) 24 ft 6 in. (7.47 m) 25 ft 2 in. (7.67 m) 30 Degrees Non-Continuous 500 lb (227 kg) 180 Degrees Hydraulic 4 ft 1 in. (1.24 m) 145 Degrees (+78, -67)
Dimensions A. Platform Size B. Overall Width C. Tailswing (working D. Stowed Height E. Stowed Length F. Wheelbase G. Ground Clearance Weight 450A 450AJ Max. Ground Bearing 450A 450AJ	7 ft 5 in. (2.26 m) 21 ft 5 in. (6.53 m) 6 ft 6 in. (1.98 m) 14 in. (36 cm) 14,500 lb (6,577 kg) 16,500 lb (7,484 kg)
Chassis Drive Speed 2WD Drive Speed 4WD Gradeability 2WD Gradeability 4WD Tires Axle Oscillation Turning Radius (Inside 5 f	3.5 mph (5.6 kmph) 4.5 mph (7.2 kmph) 30% 45% 33/1550 x 16.5 Superwide 8 in. (20.3 cm) /Outside) t 8 in./14 ft (1.73 m/4.27 m)
Power Source Dual Fuel Engine	

82 hp (61 kW)
47 hp (35 kW)
50 hp (37.2 kW)
16.5 gal. (62.5 L)
30 gal. (113.6 L)
12V DC

450A







The JLG "1 & 5" Warranty

JLG Industries, Inc. backs our 450 Series II boom lifts with our exclusive "1 & 5" Warranty. We provide coverage for one (1) full year, and cover all specified major structural components for five (5) years. These machines meet or exceed applicable OSHA Regulations in 29 CFR 1910.67, 29 CFR 1926.453, ANSI A92.5-2006 and CSA standard B354.4-02 as originally manufactured for intended applications. We reserve the right to make price, specification, and/or equipment changes without prior notification.



JLG Industries, Inc.

1 JLG Drive McConnellsburg, PA 17233-9533 Telephone 717-485-5161 Toll-free in US 877-JLG-LIFT Fax 717-485-6417 www.jlg.com

Form No.: SS-450A-0107-10M Part No.: 3131117 R010906 Printed in USA

An Oshkosh Corporation Company